



# 2021 Institutional Investor Conference





Disclaimer	03
Delpha Map	04
<b>Operation Overview</b>	08
Finance	13
Q&A	18





#### Disclaimer

The estimated information referred in this presentation and the simultaneous release of relevant information is based on Delpha Construction's information derived from the Company data and the overall economic development.


Such estimated information will be subject to risks, uncertainties and inferences that will be partly out of our control and the actual results may differ materially from these estimated information. This may be due to various factors including but not limited to the increase in raw material costs, market demand, changes in various policies and ordinances, the financial and economic conditions and other risks beyond Delpha Construction's control.

The information provided in this presentation does not express or imply any representation as to its correctness, completeness or reliability nor does it represent a complete statement of Delpha Construction, the state of the industry or any subsequent major developments. The outlook for the future reflects response Delpha Construction so far the views for the future, for these views, if there are any changes or adjustments for the future, Delpha Construction does not guarantee the correctness of the present information, and does not have the update or amendment presentation information content responsibility.

This presentation and its contents shall not be freely accessible to any third party without the written permission of Delpha Construction.



## Delpha Map





## Delpha

Established in December, 1960

- IPO in October, 1995
- Capital NT\$1,153,000,000

• January 2021

• Capital NT\$5,207,000,000

• October 2021

• Capital NT\$7,207,000,000





Date of Establishment: March, 2021

Capital: NT\$122,500,000

#### Achievement:

- Dahua Zhoujei
- Qinqxi A Section
- Qinqxi B Section
- Lejie A Section
- Shalu New
  Station







Date of Establishment: June, 1998


Capital: NT\$312,000,000

Achievement: Urban Renewal Projects on Taiyuan Road

Base Area: 742.63 Ping

Type of Development: Urban renewal in coconstruction mode with ownership change


Progress: Business proposal and change of ownership are submitted altogether

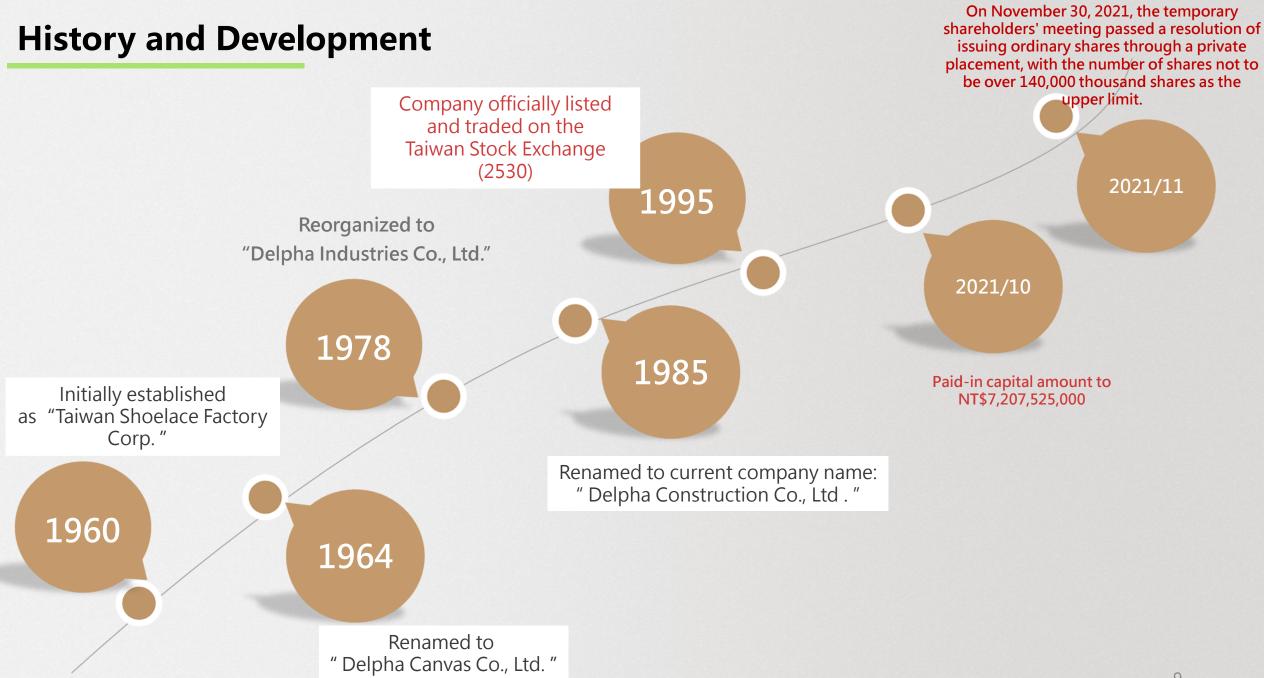




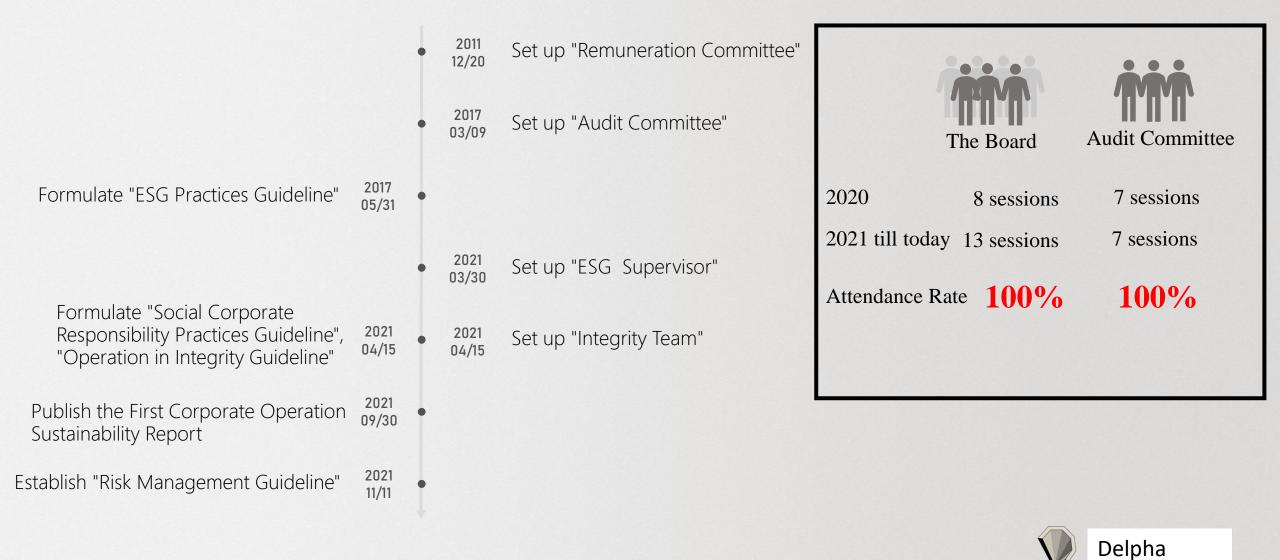


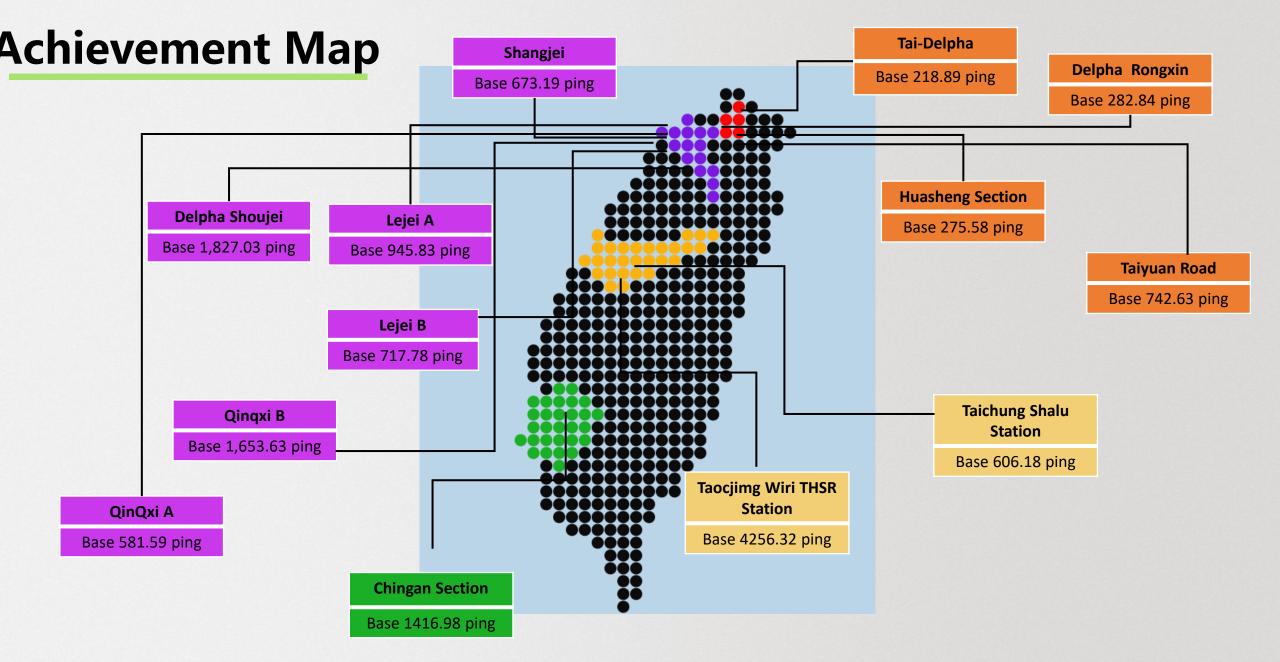
# Business Overview





#### **ESG Roadmap**








### **Completion Forecast**

Construction Project	District/Area	Method	Total Amount of Sales (Hundred Million)	2022	2023	2024	2025	2026	2027	2028
Delpha Rongxin	Taipei	Co-construction	4.34	Q1						
Tai Delpha	Taipei	Self construction	15.69	Q3						
Delpha Shoujei	Taoyuan	Co-construction	34.83		Q1					
Qinqxi A	Taoyuan	Self construction	11.61		Q1					
Lejei A	Taoyuan	Co-construction	22.17		Q2					
Qinqxi B	Taoyuan	Self construction	35.06			Q1				
Taichung Shalu New Station	Taichung	Self construction	7.54			Q1				
Shangjei Section	Taoyuan	Self construction	15.24			Q2				
Lejei B	Taoyuan	Self construction	16.99			Q4				
Taichung THSR Wuri	Taichung	Self construction	138.9				Q3			
Chingan Section	Tainan	Self construction	19.84				Q3			
Urban Renewal, Huaisheng Section	Taipei	Urban Renewal	39.13						Q1	
Urban Renewal, Taiyuan Road	Taipei	Urban Renewal	82.94							Q1



## Finance



#### **Consolidated Balance Sheet**

#### Consolidated Balance Sheet

Unit: NT1,000

consorruated barance s	UIIII. NII,000					
Item	2017	2018	2019	2020	2021 Q3	
Current assets	5, 588, 134	4, 990, 988	4, 985, 390	8, 433, 839	17,044,222	
Property, plant and	199 141	190 419	110 500	117 074	110 999	
equipment	123, 141	120, 413	118, 586	117, 874	119, 223	
Intangible assets					11, 410	
Other assets	27, 969	26, 991	45, 753	79, 153	56, 181	
Total assets	5, 739, 244	5, 138, 392	5, 149, 729	8, 630, 866	17, 231, 036	
Current liabilities	1, 588, 711	983, 792	1, 792, 993	2, 220, 003	4,809,962	
Non-Current liabilities	687, 709	742, 686	12, 328	10, 305	3, 755, 992	
Total liabilities	2, 276, 420	1, 726, 478	1, 778, 246	2, 230, 308	8, 565, 954	
Equity attributable to						
owner of the parent	3, 208, 469	3, 244, 403	3, 113, 038	6, 148, 136	8, 416, 447	
company						
Capital stock	2, 707, 525	2, 707, 525	2, 707, 525	5, 207, 525	7, 207, 525	
Capital reserve	11,070	11, 381	9,141	658, 613	1,018,613	
Retained earnings	525, 829	477, 355	400, 161	281, 438	189, 426	
Other equity		(5, 322)	(3, 789)	560	883	
Treasury stock	(35, 955)	(27, 761)			_	
Non-controlling interests	254, 355	248, 736	258, 445	252, 422	248, 635	
Total equity	3, 462, 824	3, 411, 914	3, 371, 483	6, 400, 558	8, 665, 082	



#### **Consolidated Income Statement**

Consolidated Income Statement						
Item	2017	2018	2019	2020	2021 Q3	
Operating income	69, 225	1, 212, 121	10, 170	87, 377	6, 422	
Gross profit/loss	11,402	198,053	8, 265	25, 427	6, 422	
Operating profit/loss	(107, 165)	68, 178	(67, 951)	(63, 943)	(49, 572)	
Non-operating income and expense	(9,881)	(33, 514)	(5,898)	(30, 717)	(43, 912)	
Net profit(loss) before tax	(117, 046)	34, 664	(73, 849)	(94,660)	(93, 484)	
Net profit(loss) of continuing operations in the current period	(122, 409)	20,066	(75, 294)	(95,668)	(94, 430)	
Loss of discontinued operations	2	(577)	3, 003	1,097	(1,046)	
Net loss of current period	(122, 407)	19, 489	(72, 291)	(94, 571)	(95, 476)	
Net profit/loss attributable to owner of the parent company	(114, 220)	26, 874	(68,696)	(89,645)	(90, 643)	
Net profit/loss attributable to non-controlling interest	(8, 189)	(6,808)	(6, 598)	(6,023)	(3, 787)	
Total comprehensive profit/loss attributable to owner of the parent company	(114, 218)	26, 301	(65,696)	(88, 548)	(91, 689)	
Total comprehensive income attributable to non- controlling interest	(8, 189)	(6, 812)	(6,595)	(6,023)	(3, 787)	



#### **Financial Data**

Unit : New Taiwan Dollar 1,000

✓ Item	2017	2018	2019	2020	2021Q3
Net worth per share	11.97	12.05	11.50	11.81	11.68
Earnings per share	(0.43)	0.10	(0.25)	(0.32)	(0.17)
Cash dividend	-	0.30	0.10	_	





# Thank you for your support and care behind.

http://www.delpha.com.tw



